

Environmental Product Declaration

EPD of multiple products, based on a representative product in accordance with ISO 14025:2017 and EN 15804:2012+A2:2019/AC:2021 for:

BETO free standing sensor

from XAL GmbH

Included products

- BETO free standing direct/indirect soft (representative product)
- · BETO free standing direct/indirect power
- · BETO free standing direct/indirect soft loxone air
- BETO free standing direct/indirect power loxone air

Programme

The International EPD® System www.environdec.com

Programme operator

EPD International AB

EPD registration

EPD-IES-0015924:001

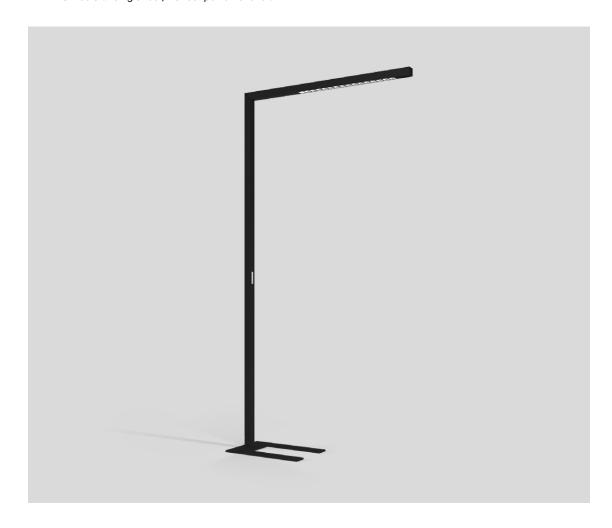
number

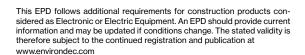
Publication date

2024-11-19

Valid until

2029-11-18











Programme information

Programme System The International EPD®

Address EPD Intern

EPD International AB Box 210 60

SE-100 31 Stockholm

Sweden

Website www.environdec.com

E-mail info@environdec.com

CEN standard EN 15804 serves as the Core Product Category Rules (PCR)

Product Category Rules (PCR)

PCR 2019:14 Construction products version 1.3.4, 2024-04-30

UN CPC code(s): 4653 (Ver. 2.1) Lighting Equipment

PCR review was conducted by

The Technical Committee of the International EPD® System

Life Cycle Assessment (LCA) accountability

XAL GmbH, Auer-Welsbach-Gasse 36, 8055 Graz, Austria

Independent third-party verification of the declaration and data, according to ISO 14025:2006, via

oxtimes EPD verification by individual verifier

Hudai Kara, PhD Metsims Sustainability Consulting www.metsims.com Oxford. U.K.



Approved by

The International EPD® System

The EPD owner has the sole ownership, liability, and responsibility for the EPD.

EPDs within the same product category but registered in different EPD programs, or not compliant with EN 15804:2012+A2:2019/AC:2021, may not be comparable. For two EPDs to be comparable, they must be based on the same PCR (including the same version number) or be based on fully-aligned PCRs or versions of PCRs; cover products with identical functions, technical performances and use (e.g. identical declared/declared units); have equivalent system boundaries and descriptions of data; apply equivalent data quality requirements, methods of data collection, and allocation methods; apply identical cut-off rules and impact assessment methods (including the same version of characterization factors); have equivalent content declarations; and be valid at the time of comparison. For further information about comparability, see EN 15804:2012+A2:2019/AC:2021 and ISO 14025:2006.

Owner of the EPD

XAL GmbH Auer-Welsbach-Gasse 36 8055 Graz AUSTRIA

epd@xal.com





Description of the organisation

XAL is an internationally operating manufacturer of high-end luminaires and lighting solutions for shop, office, hotel and residential lighting. For 30 years, XAL has been working with lighting designers, architects and planners to develop custom luminaires of the highest technical standard, with a focus on style and aesthetics. While XAL mainly targets B2B costumers, we also provide our standard portfolio to B2C costumers.

With its headquarters in Graz, Austria, the XAL Group currently employs 1300 people worldwide and has 30 international subsidiaries. We are continuously working on further improving our products – whether in terms of durability, efficiency, the carbon footprint, or also with regard to the replaceability and reusability of components and materials.

Product-related or management system-related certifications

XAL is certified according to several management and CSR standards.

- ISO 9001 Quality management systems
- ISO 14001 Environmental management systems
- ISO 45001 Occupational health and safety management systems
- Ecovadis regular evaluation of our corporate social responsibility based on objective criteria with a focus on the environment, labour and human rights, ethics and responsible procurement.
- UN Global Compact initiative our interactions with each other and our stakeholders, our supply chain management and our resource strategies are guided by the principles of the UN Global compact.

Name and location of production site(s)

The production sites are located in Murska Sobota (XAL Svetila d.o.o., Slovenia) and in Graz (XAL GmbH, Austria).

More information **xal.com**









Product name

BETO free standing sensor direct/indirect soft (reference product)

Product identification

Free standing luminaire from extruded aluminum profile in angular design; extremely slim design (only 42×42 mm); rectangular downpipe; pedestal with recess for table base; surface powder coated; direct/indirect light distribution; direct light component with high-gloss reflector + faceted design and asymmetric radiation characteristic; indirect light component with integrated PC boards and high-quality lens system for maximum, homogeneous ceiling illumination; energy-efficient LEDs with very good color rendering; switch installed in the downpipe; presence sensor detection range Ø 4.5 m on the floor (variant brightness & presence sensor); incl. connection cable (3 m) with safety plug.

Product description

BETO combines technical excellence with subtle, minimalist design, the BETO product family is available as a floor lamp as well as in a suspended version. The Base plates of the floor lamp is available as T-Shape and U-Shape Variants. Both are made out of the same material and have the same specific weight. In all variants, the luminaire features special reflectors for optimal, screen-friendly task lighting: Ideally suited as a floor lamp for single or double workstations and in a corresponding suspended version for double or quadruple workstations. Both floor and suspended versions feature indirect light to enhance ceiling illumination. With a colour rendering index of up to CRI ≥ 98, BETO creates an additional pleasant room atmosphere. Available in light colours 3000 K, 4000 K, or as a tuneable white option. Optionally, the luminaire can be equipped with a presence and brightness sensor, as well as a SENSE sensor, which additionally measures temperature, air quality, humidity, and noise level. This allows the lighting to be tailored to office activities while reducing energy costs.

UN CPC code(s):

 4653 (Ver. 2.1) Other electric lamps and lighting fittings (including lamps and lighting fittings of a kind used for lighting public open spaces or thorough-fares)



Declared unit

The declared unit is one piece of the BETO free standing sensor direct/indirect soft (reference product) including the LED-Converter. The weight of the product per declared unit is 11.29kg.

For better comparison with other types of luminaires, conversion factors are also available to convert the results to 1000 lumens during a reference lifetime of 35000 hours. This reference value is proposed by the PEP Category rules (PSR-0014-ed2.0-EN-2023 07 13). The conversion factors are available under "Additional environmental information".

The principles of "Modularity" and "polluter pay" have been followed.

Reference service life

15 years

Time representativeness

2023

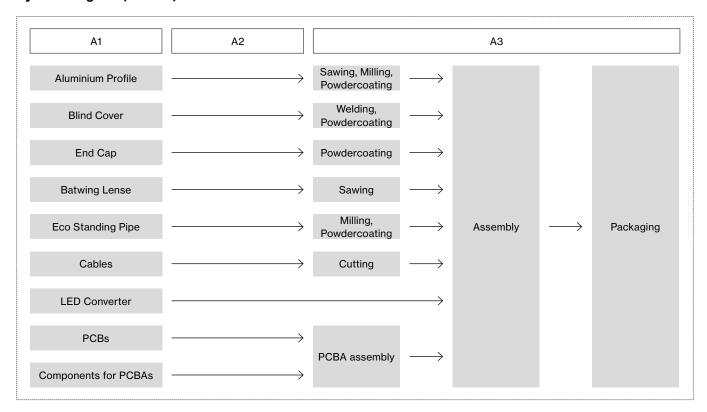
Database(s) and LCA software used

LCA for Experts 10.7.1.28

Description of system boundaries

Cradle to grave and module D (A + B + C + D).

System diagram (A1 - A3)



Product stage (A1 - A3)

Raw materials are found in the components used for the luminaire production. The raw materials and the necessary process steps have been modelled using LCA for Experts. The population of the PCBA's is done in Graz, Austria. The main components are supplied to Murska Sobota. Slovenia where milling and powder coating of profiles are done. Furthermore the welding, sawing and powder coating of the cover, sawing of the batwing lens, cable cutting, the final assembly as well as the packaging of the luminaire is done. The corresponding electricity mix has been used for all manufacturing steps. Transportation of all the components is incorporated. For the components which are delivered from China, aggregated data has been used, since transportation involved various routes and transport vehicles. Packaging for the components has been accounted for using a worst-case approach. The ESD-packaging is reused one time within the company. therefore only ½ of the weight is taken into account for the production and the recycling. Since connectors typically consist of various material compositions, the EPDs of XAL GmbH assume plastic/metal connectors with a generous ratio of 50/50.

Transport to building (A4)

Transport is modelled for countries where the sales share is more than >4% and modelled to the capital cities (Berlin, Zurich, Vienna).

Weighted distance:	774.4 km
Truck used:	Class EURO 6, 26-28 t
Fuel type:	Diesel (0.00287 kg/100 kkm)

Installation into building (A5)

No emissions occur during the installation. This module includes the waste treatment of the packaging. For the transport-packaging, the euro pallet is reused 36 times, therefore only 1/36 of the weight is taken into account for the production and the end of life of the pallet. This is an assumption derived from the PEP Eco Passport rules (PSR-0014-ed2.0-EN-2023 07 13).



Material	Weight (kg)
Cardboard	2.37
Polyethylene film	0.02
Wooden Pallet	0.02
Paper	0.04

Use, maintenance, repair, replacement and refurbishment (B1, B2, B3, B4, B5)

These stages include the use, maintenance, repair, replacement and refurbishment of the product, which do not contribute to the environmental impacts of the products functional unit.

Operational Energy Use (B6)

The reference service life of the luminaire is 15 years. This calculation is based on the lifespan segments of the application areas. The application areas were determined based on sales data.

	Office	Hospital	Retail	Weighted average
BETO sensor free standing	90%	5%	5%	100%
a (service life)	15	25	5	15

Electricity consumption during the use stage is modelled based on the technical parameters of the luminaires and is representative for a weighted average of the following applications – office (90%). hospital (5%). restaurant (0%), hotel (0%) and retail (5%). Geography of the electricity mix is modelled by sales shares and is representative for European countries (100% - EU-28). For the rest of world countries, an electricity mix for China is used following a worst-case approach.

The energy consumption is calculated using the formula from EN 15193:2007: Energy consumption [kWh] = $\{Pa \times FCP \times FO \times (FD \times tD + FN \times tN) + Pp \times ty\} \times 1/1.000 \times a$

The results and additional Use Phase Information is presented in the table below:

Scenario	SE d/i soft (reference product)	SE d/i power	Unit
Electricity use (15 years)	2143	2762	kWh
Active power	51	66	W
Passive power	0.3	0.3	W
Total active time	41250	41250	hours
Total passive time	90150	90150	hours
Dimmable	non-dimmable. DALI- 2 control	non-dimmable. DALI- 2 control	-
Presence control	No	No	-

Operational water use (B7)

No water is consumed during the use stage. Therefore this stage does not contribute to the environmental impacts of the products functional unit.

End-of-life stage (C1 - C4)

The BETO free standing is presumed to be decomposed manually; therefore no emissions should occur. For the corresponding waste

destinations, the following distances are used:

- · To recycling facility 250 km
- To incineration facility 50 km
- To landfill 100 km for metal and electronic parts, 20 km for plastic parts and packaging waste

Based on official statistics and literature, waste treatment options are taken into account for Europe and rest of the world countries.

SE d/i soft/power	Unit
11.3	kg
0.00	kg
0.00	kg
9.68	kg
0.29	kg
1.33	kg
	11.3 0.00 0.00 9.68 0.29

Module D

According to the guidelines of EN 15804+A2 and the PCR from EPD International, calculations are made for Module D. The loads and benefits result from the export of secondary materials and the energy which comes from incineration and landfilling. In Module D also the benefits from the product packaging waste are included.

Scenario (contributing

materials, incl. packaging)	SE d/i soft/power	Unit
Materials for recycling	12.00	kg
Materials for export of secondary fuels	0.00	kg
Materials for incineration	0,60	kg
Materials for landfilling	1.63	kg

Cut-off rules

Consistent with the PCR, a minimum of 95% of total inflows (mass and energy) are included. In addition, materials and processes with insignificant contributions of less than 1% are also included. For the use and end-of-life stage, scenarios are used, factoring in geographical conditions (such as electricity mix) and applications (waste treatment practices).

Data quality

Based on site specific information, this LCA study reflects the production for 2023. Components are supplied by external vendors, therefore manufacturing processes are modelled using LCA for Experts, with the best fitting representative geographical conditions and applications.

Electricity grid

For the manufacturing in Graz, Austria, purchased renewable electricity grid mix as stated on the invoice is used: Hydro (87.3 %), Wind (8.4 %), Solar (2 %), Biomass (1.4 %), other RE (0.9 %). Since only renewable electricity is used, the climate impact for CO_2 emissions is assumed to be 0.

For Murska Sobota, Slovenia, the corresponding electricity grid mix is: 100% Hydro. Again, the climate impact for CO_2 emissions is assumed to be 0.



Modules declared, geographical scope, share of specific data (in GWP-GHG results) and data variation (in GWP-GHG results):

	Product stage Construction process stage				Use stage						End of life stage				Resource recovery stage		
	Raw material supply	Transport	Manufacturing	Transport	Construction installation	Use	Maintenance	Repair	Replacement	Refurbishment	Operational energy use	Operational water use	De-construction demolition	Transport	Waste processing	Disposal	Reuse-Recovery-Recycling-potential
Module	A 1	A2	А3	Α4	A5	B1	B2	В3	В4	B5	В6	B7	C1	C2	C3	C4	D
Modules declared	х	х	Х	х	х	х	х	х	х	х	х	х	Х	х	х	х	х
Geography	GLO	GLO	AUT, SLO	GLO	GLO	GLO	GLO	GLO	GLO	GLO	GLO	GLO	GLO	GLO	GLO	GLO	GLO
Specific data used	>90%			-	-	-	-	-	-	-	-	-	-	-	-	-	
Variation – products		+7%		-	-	-	-	-	-	-	-	-	-	-	-	_	-
Variation – sites		0%		-	-	-	-	-	-	-	-	-	-	-	-	-	-
Acronyms						GI	_O = GI	obal, A	JT = Aı	ustria, S	SLO = S	lovenia					·

Content information

Product components	Weight, kg	Weight-% (versus total weight)	Post- consumer material, weight-%	Biogenic material, weight-% / declared unit	Biogenic material, kg C / declared unit
Steel	6.24	54.95	0.00	0.00	0.00
Aluminum	3.60	31.84	0.00	0.00	0.00
Copper	0.22	2.01	0.00	0.00	0.00
Polycarbonate	0.22	1.93	0.00	0.00	0.00
Polyvinyl chloride (PVC)	0.21	1.87	0.00	0.00	0.00
Wool felt	0.15	1.35	0.00	0.00	0.00
Silane modified polymers	0.13	1.15	0.00	0.00	0.00
Zinc	0.13	1.15	0.00	0.00	0.00
Steel	11.29	100.00	0.00	0.00	0.00

Packaging materials	Weight, kg	Weight-% (versus the product)	Weight biogenic carbon, kg C/declared unit
Paper	0.04	0.34	0.02
Cardboard	2.26	20.03	1.15
TOTAL	2.30	20.37	1.17

The products do not contain any REACH and RoHS SVHC substances in amounts greater than 0.1 % (1000 ppm).

Results of the environmental performance indicators



Mandatory impact category indicators according to EN 15804

Results per BETO free standing sensor soft

Indicator	Unit	A1 – A3	A4	A 5	B1 – B5	В6	B7	C1	C2	C3	C4	D
GWP - fossil	kg CO ₂ eq.	8.96E+01	1.20E+00	-6.08E-01	0.00E+00	6.45E+02	0.00E+00	0.00E+00	2.77E-01	2.01E+00	4.21E-02	-4.93E+01
GWP – biogenic	kg CO ₂ eq.	-4.93E+00	0.00E+00	4.93E+00	0.00E+00							
GWP – luluc	kg CO ₂ eq.	6.22E-02	1.99E-02	3.60E-03	0.00E+00	9.46E-02	0.00E+00	0.00E+00	4.60E-03	9.23E-05	1.23E-04	-1.02E-02
GWP - total	kg CO ₂ eq.	8.47E+01	1.20E+00	4.32E+00	0.00E+00	6.45E+02	0.00E+00	0.00E+00	2.77E-01	2.01E+00	4.21E-02	-4.93E+01
ODP	kg CFC 11 eq.	7.07E-10	1.19E-13	1.75E-12	0.00E+00	1.29E-08	0.00E+00	0.00E+00	2.76E-14	1.78E-12	1.13E-13	-1.84E-10
AP	mol H+ eq.	4.92E-01	1.69E-03	1.91E-03	0.00E+00	1.94E+00	0.00E+00	0.00E+00	3.91E-04	6.13E-04	2.86E-04	-1.70E-01
EP – freshwater	kg P eq.	9.35E-04	5.06E-06	4.34E-06	0.00E+00	2.72E-03	0.00E+00	0.00E+00	1.17E-06	3.91E-07	7.79E-08	-5.74E-05
EP – marine	kg N eq.	8.03E-02	6.27E-04	5.05E-04	0.00E+00	3.21E-01	0.00E+00	0.00E+00	1.45E-04	1.98E-04	7.17E-05	-3.69E-02
EP – terrestrial	mol N eq.	8.67E-01	7.44E-03	7.06E-03	0.00E+00	3.39E+00	0.00E+00	0.00E+00	1.72E-03	2.87E-03	7.88E-04	-4.01E-01
POCP	kg NMVOC eq.	2.40E-01	1.60E-03	4.67E-03	0.00E+00	8.89E-01	0.00E+00	0.00E+00	3.70E-04	5.24E-04	2.21E-04	-1.13E-01
ADP – minerals & metals*	kg Sb eq.	3.14E-03	1.01E-07	-6.29E-07	0.00E+00	1.31E-04	0.00E+00	0.00E+00	2.33E-08	2.16E-08	3.73E-09	-2.59E-04
ADP – fossil*	MJ	1.18E+03	1.55E+01	-8.16E+00	0.00E+00	1.34E+04	0.00E+00	0.00E+00	3.57E+00	1.80E+00	6.19E-01	-5.84E+02
WDP*	m³	2.87E+01	1.76E-02	2.73E-01	0.00E+00	1.24E+02	0.00E+00	0.00E+00	4.07E-03	2.39E-01	4.89E-03	-5.48E+00

Acronyms

GWP-fossil = Global Warming Potential fossil fuels; GWP-biogenic = Global Warming Potential biogenic; GWP-luluc = Global Warming Potential land use and land use change; ODP = Depletion potential of the stratospheric ozone layer; AP = Acidification potential. Accumulated Exceedance; EP-freshwater = Eutrophication potential. fraction of nutrients reaching freshwater end compartment; EP-marine = Eutrophication potential. fraction of nutrients reaching marine end compartment; EP-terrestrial = Eutrophication potential. Accumulated Exceedance; POCP = Formation potential of tropospheric ozone; ADP-minerals&metals = Abiotic depletion potential for non-fossil resources; ADP-fossil = Abiotic depletion for fossil resources potential; WDP = Water (user) deprivation potential. deprivation-weighted water consumption

Additional mandatory and voluntary impact category indicators

Results per BETO free standing sensor soft

		Thousand por 22.10 most charactery control control												
Indicator	Unit	A1 – A3	A4	A5	B1 – B5	В6	B7	C1	C2	С3	C4	D		
GWP – GHG ¹	${\rm kg~CO}_{\rm 2}$ eq.	7.97E+01	1.20E+00	-6.08E-01	0.00E+00	6.45E+02	0.00E+00	0.00E+00	2.77E-01	2.01E+00	4.21E-02	-4.93E+01		
PM	disease inc.	7.82E-06	1.72E-08	8.60E-08	0.00E+00	1.63E-05	0.00E+00	0.00E+00	3.96E-09	6.88E-09	3.44E-09	-2.92E-06		
IRP – HE**	kg U235-eq	4.27E+00	2.79E-03	3.26E-02	0.00E+00	1.97E+02	0.00E+00	0.00E+00	6.44E-04	2.80E-02	9.49E-04	-2.22E+00		
ETP – fw*	CTUe	4.35E+02	1.14E+01	1.10E+00	0.00E+00	3.44E+03	0.00E+00	0.00E+00	2.63E+00	6.87E-01	3.60E-01	-1.84E+02		
HTP – c*	CTUh	2.39E-04	2.28E-10	-3.87E-11	0.00E+00	2.29E-07	0.00E+00	0.00E+00	5.27E-11	5.84E-11	3.17E-11	-4.53E-08		
HTP – nc*	CTUh	9.21E-07	1.02E-08	-1.83E-08	0.00E+00	3.24E-06	0.00E+00	0.00E+00	2.35E-09	3.36E-09	3.09E-09	-3.33E-07		
SQP	dimension- less	4.43E+02	7.66E+00	4.78E+02	0.00E+00	6.36E+03	0.00E+00	0.00E+00	1.77E+00	7.33E-01	1.21E-01	1.68E+02		
Acronyms	PM = particula cancer effects								y (freshwater). HTP-c = hur	man toxicity p	otential.		

¹ The indicator includes all greenhouse gases included in GWP-total but excludes biogenic carbon dioxide uptake and emissions and biogenic carbon stored in the product. This indicator is thus almost equal to the GWP indicator originally defined in EN 15804:2012+A1:2013.

^{*} Disclaimer: The results of this environmental impact indicator shall be used with care as the uncertainties of these results are high or as there is limited experience with the indicator.

Results of the environmental performance indicators



Resource use indicators

Results per BETO free standing sensor soft

Unit	A1 – A3	A4	A5	B1 – B5	В6	B7	C1	C2	C3	C4	D
MJ	5.41E+02	1.31E+00	6.86E+01	0.00E+00	9.52E+03	0.00E+00	0.00E+00	3.02E-01	1.04E+00	9.24E-02	-1.87E+02
MJ	0.00E+00	0.00E+00	0.00E+00	0.00E+00	0.00E+00	0.00E+00	0.00E+00	0.00E+00	0.00E+00	0.00E+00	0.00E+00
MJ	5.41E+02	1.31E+00	6.86E+01	0.00E+00	9.52E+03	0.00E+00	0.00E+00	3.02E-01	1.04E+00	9.24E-02	-1.87E+02
MJ	1.18E+03	1.55E+01	-8.16E+00	0.00E+00	1.34E+04	0.00E+00	0.00E+00	3.57E+00	1.81E+00	6.19E-01	-5.84E+02
MJ	0.00E+00	0.00E+00	0.00E+00	0.00E+00	0.00E+00	0.00E+00	0.00E+00	0.00E+00	0.00E+00	0.00E+00	0.00E+00
MJ	1.18E+03	1.55E+01	-8.16E+00	0.00E+00	1.34E+04	0.00E+00	0.00E+00	3.57E+00	1.81E+00	6.19E-01	-5.84E+02
kg	0.00E+00	0.00E+00	0.00E+00	0.00E+00	0.00E+00	0.00E+00	0.00E+00	0.00E+00	0.00E+00	0.00E+00	0.00E+00
MJ	0.00E+00	0.00E+00	0.00E+00	0.00E+00	0.00E+00	0.00E+00	0.00E+00	0.00E+00	0.00E+00	0.00E+00	0.00E+00
MJ	0.00E+00	0.00E+00	0.00E+00	0.00E+00	0.00E+00	0.00E+00	0.00E+00	0.00E+00	0.00E+00	0.00E+00	0.00E+00
m³	9.19E-01	1.47E-03	-3.74E-03	0.00E+00	4.34E+00	0.00E+00	0.00E+00	3.39E-04	5.91E-03	1.48E-04	-1.88E-01
	M1 W2 W3 W1 W1 W1 W1 W1	MJ 5.41E+02 MJ 0.00E+00 MJ 5.41E+02 MJ 1.18E+03 MJ 0.00E+00 MJ 1.18E+03 kg 0.00E+00 MJ 0.00E+00 MJ 0.00E+00	MJ 5.41E+02 1.31E+00 MJ 0.00E+00 0.00E+00 MJ 5.41E+02 1.31E+00 MJ 1.18E+03 1.55E+01 MJ 0.00E+00 0.00E+00 MJ 1.18E+03 0.00E+00 MJ 0.00E+00 0.00E+00 MJ 0.00E+00 0.00E+00	MJ 5.41E+02 1.31E+00 6.86E+01 MJ 0.00E+00 0.00E+00 0.00E+00 MJ 5.41E+02 1.31E+00 6.86E+01 MJ 1.18E+03 1.55E+01 -8.16E+00 MJ 0.00E+00 0.00E+00 0.00E+00 MJ 1.18E+03 1.55E+01 -8.16E+00 kg 0.00E+00 0.00E+00 0.00E+00 MJ 0.00E+00 0.00E+00 0.00E+00 MJ 0.00E+00 0.00E+00 0.00E+00	MJ 5.41E+02 1.31E+00 6.86E+01 0.00E+00 MJ 0.00E+00 0.00E+00 0.00E+00 0.00E+00 MJ 5.41E+02 1.31E+00 6.86E+01 0.00E+00 MJ 1.18E+03 1.55E+01 -8.16E+00 0.00E+00 MJ 0.00E+00 0.00E+00 0.00E+00 0.00E+00 MJ 1.18E+03 1.55E+01 -8.16E+00 0.00E+00 kg 0.00E+00 0.00E+00 0.00E+00 0.00E+00 MJ 0.00E+00 0.00E+00 0.00E+00 0.00E+00 MJ 0.00E+00 0.00E+00 0.00E+00 0.00E+00	MJ 5.41E+02 1.31E+00 6.86E+01 0.00E+00 9.52E+03 MJ 0.00E+00 0.00E+00 0.00E+00 0.00E+00 0.00E+00 MJ 5.41E+02 1.31E+00 6.86E+01 0.00E+00 9.52E+03 MJ 1.18E+03 1.55E+01 -8.16E+00 0.00E+00 1.34E+04 MJ 0.00E+00 0.00E+00 0.00E+00 0.00E+00 0.00E+00 MJ 1.18E+03 1.55E+01 -8.16E+00 0.00E+00 1.34E+04 kg 0.00E+00 0.00E+00 0.00E+00 0.00E+00 0.00E+00 MJ 0.00E+00 0.00E+00 0.00E+00 0.00E+00 0.00E+00 MJ 0.00E+00 0.00E+00 0.00E+00 0.00E+00 0.00E+00	MJ 5.41E+02 1.31E+00 6.86E+01 0.00E+00 9.52E+03 0.00E+00 MJ 0.00E+00 0.00E+00 0.00E+00 0.00E+00 0.00E+00 0.00E+00 MJ 5.41E+02 1.31E+00 6.86E+01 0.00E+00 9.52E+03 0.00E+00 MJ 1.18E+03 1.55E+01 -8.16E+00 0.00E+00 1.34E+04 0.00E+00 MJ 0.00E+00 0.00E+00 0.00E+00 0.00E+00 0.00E+00 0.00E+00 MJ 1.18E+03 1.55E+01 -8.16E+00 0.00E+00 1.34E+04 0.00E+00 kg 0.00E+00 0.00E+00 0.00E+00 0.00E+00 0.00E+00 0.00E+00 MJ 0.00E+00 0.00E+00 0.00E+00 0.00E+00 0.00E+00 0.00E+00 MJ 0.00E+00 0.00E+00 0.00E+00 0.00E+00 0.00E+00 0.00E+00	MJ 5.41E+02 1.31E+00 6.86E+01 0.00E+00 9.52E+03 0.00E+00 0.00E+00 0.00E+00 MJ 0.00E+00 0.00E+00 0.00E+00 0.00E+00 0.00E+00 0.00E+00 0.00E+00 0.00E+00 MJ 5.41E+02 1.31E+00 6.86E+01 0.00E+00 9.52E+03 0.00E+00 0.00E+00 MJ 1.18E+03 1.55E+01 -8.16E+00 0.00E+00 1.34E+04 0.00E+00 0.00E+00 MJ 0.00E+00 0.00E+00 0.00E+00 0.00E+00 0.00E+00 0.00E+00 0.00E+00 kg 0.00E+00 0.00E+00	MJ 5.41E+02 1.31E+00 6.86E+01 0.00E+00 9.52E+03 0.00E+00 0.00E+00 3.02E-01 MJ 0.00E+00 3.02E-01 MJ 1.18E+03 1.55E+01 -8.16E+00 0.00E+00 1.34E+04 0.00E+00 0.00E+00 3.57E+00 MJ 0.00E+00 0.00E+00	MJ 5.41E+02 1.31E+00 6.86E+01 0.00E+00 9.52E+03 0.00E+00 0.00E+00 3.02E-01 1.04E+00 MJ 0.00E+00 3.02E-01 1.04E+00 MJ 1.18E+02 1.31E+00 6.86E+01 0.00E+00 9.52E+03 0.00E+00 0.00E+00 3.02E-01 1.04E+00 MJ 1.18E+03 1.55E+01 -8.16E+00 0.00E+00 1.34E+04 0.00E+00 0.00E+00	MJ 5.41E+02 1.31E+00 6.86E+01 0.00E+00 9.52E+03 0.00E+00 0.00E+00 3.02E-01 1.04E+00 9.24E-02 MJ 0.00E+00 0.00E+00

Acronyms

PERE = Use of renewable primary energy excluding renewable primary energy resources used as raw materials; PERM = Use of renewable primary energy resources used as raw materials; PERT = Total use of renewable primary energy resources; PENRE = Use of non-renewable primary energy excluding non-renewable primary energy resources used as raw materials; PENRM = Use of non-renewable primary energy resources used as raw materials; PENRM = Use of non-renewable primary energy resources; SM = Use of secondary material; RSF = Use of renewable secondary fuels; NRSF = Use of non-renewable secondary fuels; FW = Use of net fresh water

Waste indicators

Results per BETO free standing sensor soft

Indicator	Unit	A1 – A3	A4	A5	B1 – B5	В6	В7	C1	C2	C3	C4	D
Hazardous waste disposed	kg	3.89E-06	5.00E-10	1.21E-07	0.00E+00	2.01E-05	0.00E+00	0.00E+00	1.16E-10	1.69E-09	8.67E-11	-1.04E-07
Non-hazardous waste disposed	kg	2.12E+01	2.41E-03	2.85E-01	0.00E+00	1.22E+01	0.00E+00	0.00E+00	5.55E-04	2.39E-01	2.52E+00	-1.35E+01
Radioactive waste disposed	kg	3.92E-02	2.00E-05	2.08E-04	0.00E+00	2.11E+00	0.00E+00	0.00E+00	4.62E-06	1.85E-04	7.61E-06	-2.21E-02

Output flow indicators

Results per BETO free standing sensor soft

						•		•				
Indicator	Unit	A1 – A3	A4	A 5	B1 – B5	В6	В7	C1	C2	СЗ	C4	D
Components for re-use	kg	0.00E+00	0.00E+00	0.00E+00	0.00E+00	0.00E+00	0.00E+00	0.00E+00	0.00E+00	0.00E+00	0.00E+00	0.00E+00
Material for recycling	kg	2.78E+00	0.00E+00	2.99E-01	0.00E+00	9.65E+00						
Materials for energy recovery	kg	0.00E+00	0.00E+00	2.62E+00	0.00E+00	0.00E+00	0.00E+00	0.00E+00	0.00E+00	1.10E+00	0.00E+00	0.00E+00
Exported energy. electricity	MJ	0.00E+00	0.00E+00	0.00E+00	0.00E+00	0.00E+00	0.00E+00	0.00E+00	0.00E+00	0.00E+00	0.00E+00	0.00E+00
Exported energy. thermal	MJ	0.00E+00	0.00E+00	0.00E+00	0.00E+00	0.00E+00	0.00E+00	0.00E+00	0.00E+00	0.00E+00	0.00E+00	0.00E+00

Additional environmental information



Results for 1000 lumens during a reference life of 35000 hours produced by 1 BETO free standing sensor soft luminaire (As per reference of PEP-ECO Passport PSR-0014-ed2.0-EN-2023 07 13).

A conversion factor can be used for converting the results to 1000 lumens during a reference life of 35000 hours.

		Conversion factors									
Variant	A1-A3	Α4	A 5	В6	C1-C4	D					
Sensor soft (reference product)	0.17	0.17	0.17	0.14	0.17	0.17					
Sensor power	0.13	0.13	0.13	0.11	0.13	0.13					

Conversion to BETO free standing sensor power, sensor loxone soft and sensor loxone power

The BETO free standing sensor soft and the BETO free standing sensor power belong to an environmental homogenous family as described in chapter 3.6.1. of the PEP-PCR-ed4-EN-2021 09 06:

- The materials and manufacturing processes of the luminaires are identical and only differ in mass
- The packaging materials and manufacturing processes are identical
- · The products use the same logistic circuit
- · Installation and use conditions are the same
- · The technology of the light source is the same
- The luminaires are recycled according to the same regulatory requirements

The results of the BETO free standing sensor can therefore be scaled to BETO free standing sensor power. The calculations of the scaling factors are based on the extrapolation rules of PeP described in chapter 3.6.2. – 3.6.8. (P.E.P., 2021).

The BETO free standing sensor luminaires are available with or without loxone Air Module. The results of the environmental performance indicators above can be scaled to the corresponding variant with the following conversion factors:

Scaling Factors for BETO free standing sensor:

Variant	W	A1-A3	A4	A5	B1-B5	B6	B7	C1-C4	D
BETO standing sensor soft (reference product)	51	1	1	1	1	1	1	1	1
BETO standing sensor power	66	1	1	1	1	1.29	1	1	1
BETO standing sensor loxone soft	51	1.07	1.01	1	1	1	1	1.08	1.01
BETO standing sensor loxone power	66	1.07	1.01	1	1	1.29	1	1.08	1.01

Information related to the sectorial EPD

This EPD is not sectoral.

Differences from previous versions

This is the first version of the EPD.

References



EN 15804:2012+A2:2019 Sustainability of construction works. Environmental product declarations. Core rules for the product category of construction products.

EN 15193:2007 Energy performance of buildings - Energy requirements for lighting

European court of auditors. EU actions and existing challenges on electronic waste. Review No. 4. 2021

General Programme Instructions of the International EPD® System. Version 4.0.

ISO 14025:2006 - Environmental labels and declarations - Type III environmental declarations - Principles and procedures

ISO 14040:2021 Environmental management — Life cycle assessment — Principles and framework

ISO 14044:2021 Environmental management – Life cycle assessment – Requirements and guidelines

LCA for Experts 10.7.1.28

PCR-ed4-EN-2021 09 062021 P.E.P. Association. Product Category Rules for Electrical. Electronic and HVAC-R Products.

Product category rules (PCR) 2019:14 Construction products version 1.3.4, 2024-04-30. The EPD International, 2024

Photo credits

p. 4 Tribünen der Trabrennbahn

Vienna, AT © Kurt Kuball